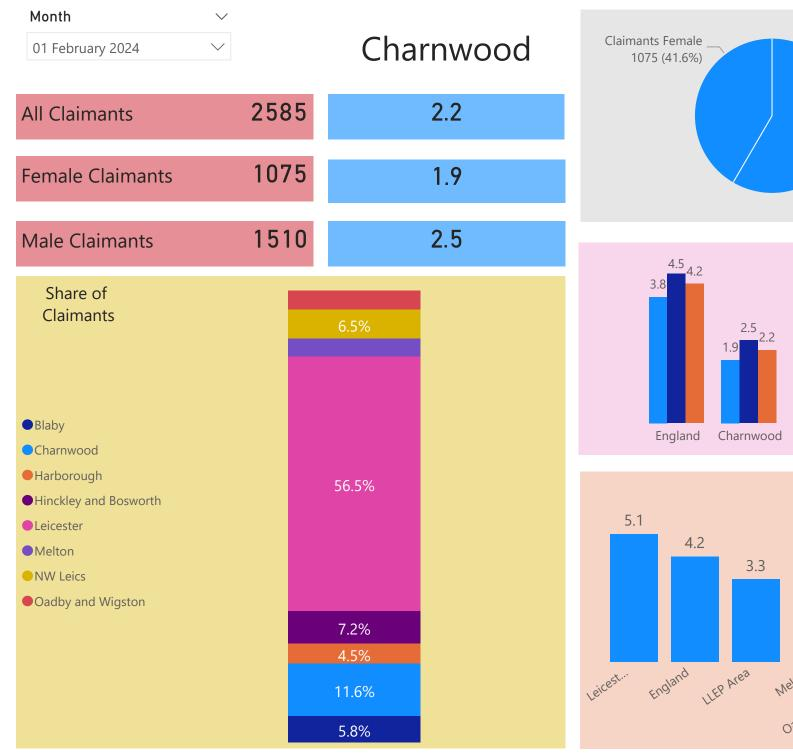
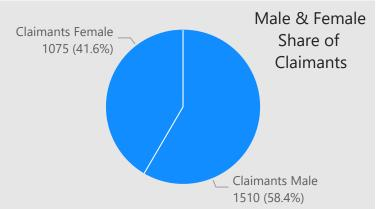
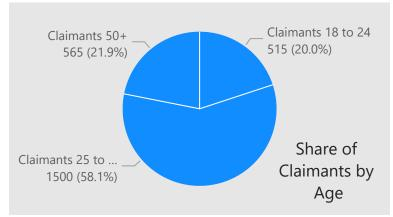
Charnwood (February 2024)

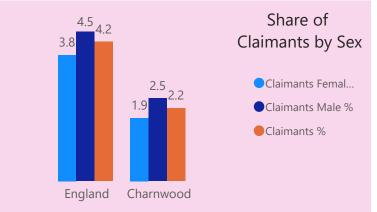
Data used in this report is taken from:

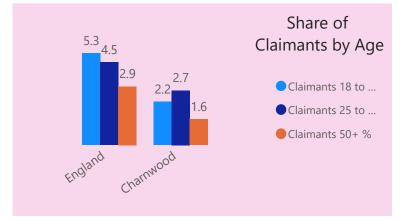
BVD Fame Dissolved and Incorporated Businesses Lightcast Job Postings ONS Claimant Count





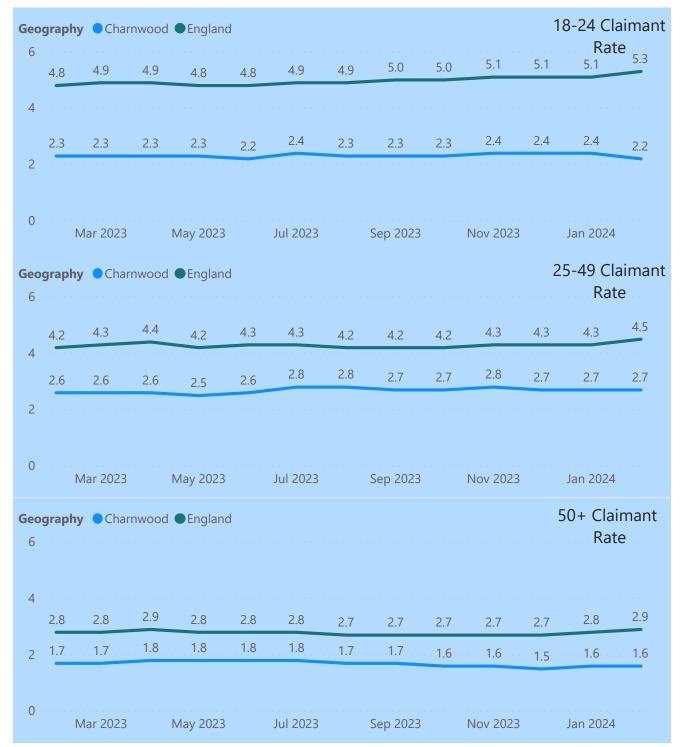




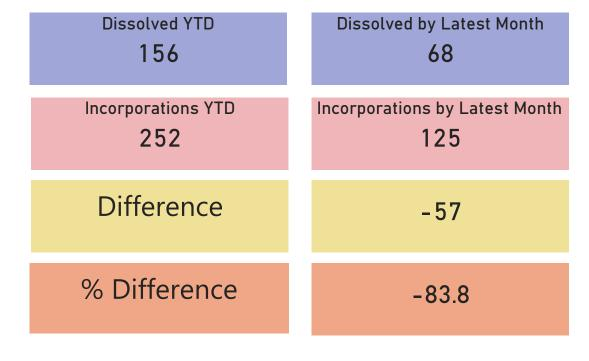




4	3.9	4.0			Geography ● Charnwood ● England All Cla 6 Ra												
			4.1	3.9	4.0	4.0	3.9	3.9	3.9	3.9	4.0	4.0	4.2				
2 ·	2.2	2.2	2.2	2.2	2.2	2.3	2.3	2.2	2.2	2.3	2.2	2.3	2.2				
0 ·		Mar 2023		May 2023		Jul 2023		Sep 2023		Nov 2023		Jan 2024					
Geog i	ography ● Charnwood ● England Female Claimant Rate																
4 - 3	3.5	3.6	. 3.7.	3.6	3.6	3.7	3.6	3.6	. 3.7	3.7	.3.7.	3.7	3.8				
2	1.9	1.9	2.0	1.9	1.9	2.0	2.1	2.0	2.0	2.0	1.9	1.9	1.9				
0 -		Mar 2023		May 2023		Jul 2023		Sep 2023		Nov 2023		Jan 2024					
	eography ● Charnwood ● England Male Claima																
4	4.3	4.4	4.4	4.3	4.3	4.3	4.2	4.2	4.2	4.2	4.2	4.3	4.5				
	2.5	2.5	2.5	2.4	2.5	2.6	2.5	2.4	2.5	2.5	2.5	2.6	2.5				
0		Mar 2023		May 2023		Jul 2023		Sep 2023		Nov 2023		Jan 2024					

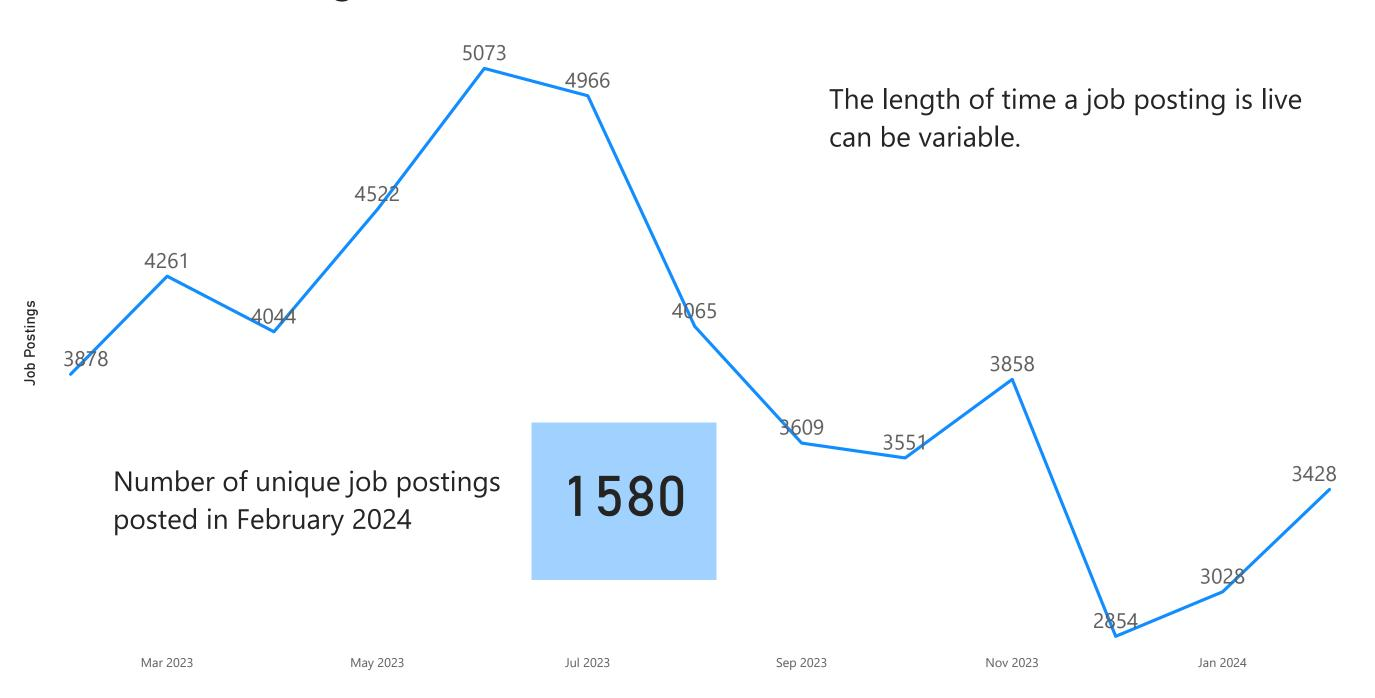


Incorporated and Dissolved Businesses Comparator





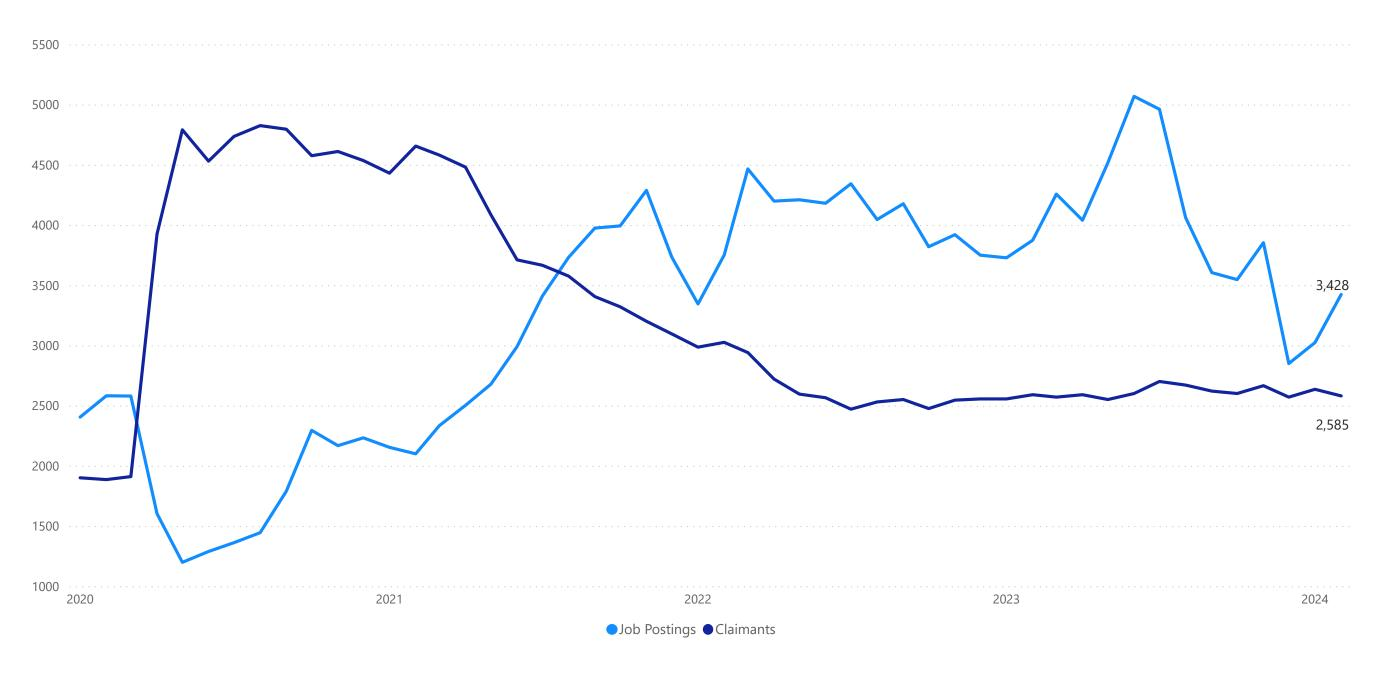
Active Job Postings



Job Postings by Occupation Group (February)



Relationship Between Job Postings and Claimants



Author: Brendon Brockway